NOTES:

F

Е

D

С

B

А

8

1. OCTANE P/N: 103041 -001

8

2. TRACEABILITY: OCTANE S/N

3. ALL DIMENSIONS IN PARENTHESES () ARE REFERENCE ONLY.

7

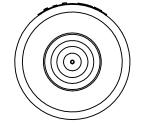
6

5

4. PART MARKING: OCTANE MODEL NUMBER LABEL

5. FREQUENCY RANGE: 2200-2500 MHz

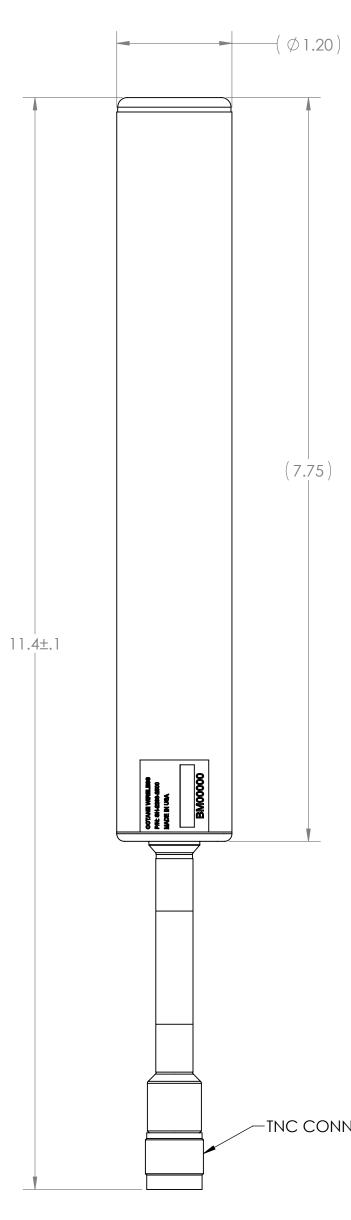
6. WEIGHT: 4.3 OZ



BOTTOM VIEW

7

6



FRONT VIEW

5

3


4

		2	1		
REVISIONS					
ZONE	REV.	DESCRIPTION	DATE	APPROVED	
N/A	А	INITIAL RELEASE	4/26/2019	BZG	
N/A	В	UPDATED CAP AND RADOME TO MATTE FINISH	5/3/2020	BZG	
N/A	E	DWG UPDATE, REVISION LEVEL MATCH	11/16/2021	BZG	

Е

D

С



-TNC CONNECTOR, MALE

4

NAMEDATEOCTANE WIRELESSBZG05/28/191340 CHARWOOD ROAD, SUITE L
HANOVER, MD 21076 UNLESS OTHERWISE SPECIFIED: DIMENSIONS ARE IN INCHES DRAWN CLQ 11/16/21 TITLE: THIRD ANGLE PROJECTION CHECKED TOLERANCES: TWO PLACE DECIMAL ±.010 THREE PLACE DECIMAL ±.005 ANGULAR ±1° ASSEMBLY, SPRING ANTENNA, 2200-2500 MHz, HP, TNC MALE CONNECTOR DN 11/16/21 А ENG APPR. (\bigcirc) MFG APPR. AF 11/16/21 MATERIAL COMMENTS: PROPRIETARY AND CONFIDENTIAL SEE NOTES THE INFORMATION CONTAINED IN THIS DRAWING IS THE SOLE PROPERTY OF OCTANE WIRELESS. ANY REPRODUCTION IN PART OR AS A WHOLE WITHOUT THE WRITTEN PERMISSION OF OCTANE WIRELESS IS PROHIBITED. SIZE DWG. NO. REV С SH-2200-2500 Е FINISH SEE NOTES SHEET SCALE 1:1 SHEET 1 OF 1 DO NOT SCALE DRAWING

3

2

1