NOTES:

F

Е

D

С

R

А

8

1. OCTANE P/N: 102506

8

2. TRACEABILITY: OCTANE S/N

3. ALL DIMENSIONS IN PARENTHESES () ARE REFERENCE ONLY.

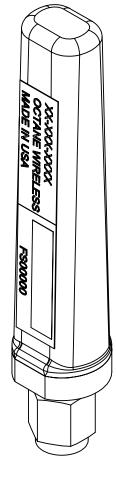
7

6

6. PART MARKING: OCTANE MODEL NUMBER LABEL

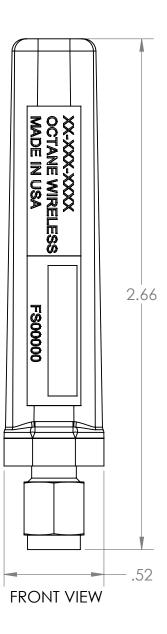
5. FREQUENCY RANGE: 3-10 GHz

6. WEIGHT: 0.35 OZ

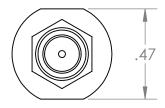


ISO VIEW

7



5



BOTTOM VIEW

5

6

3

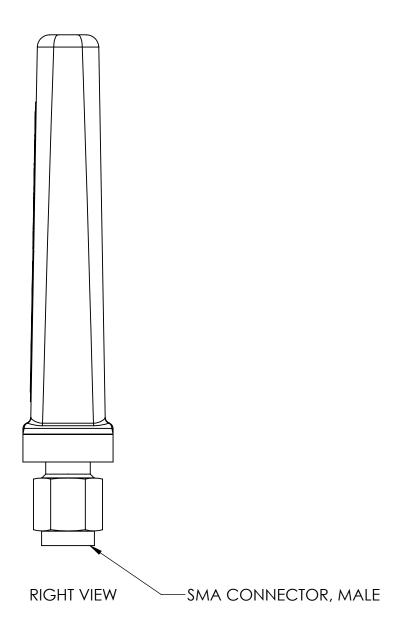
4

		2	1			
		REVISIONS	REVISIONS			
ZONE	REV.	DESCRIPTION	DATE	APPROVED		
N/A	A-01	DWG RELEASE	7/13/2015	MSF		
N/A	В	DWG UPDATE	5/10/2021	CLQ		

Е

D

С



		1						
	UNLESS OTHERWISE SPECIFIED:							
	DIMENSIONS ARE IN INCHES	DRAWN	JJ	05/14/19	1340 Charwood Road, Suite L Hanover, md 21076			
THIRD ANGLE PROJECTION	TOLERANCES: TWO PLACE DECIMAL ±.010 THREE PLACE DECIMAL ±.005 ANGULAR ±1°	CHECKED	CLQ	05/10/21	TITLE: ASSEMBLY, STUB ANTENNA, 3000-10000 MHz, SMA MALE			
		ENG APPR.	DN	05/14/19				
		MFG APPR.	AF	05/14/19				
PROPRIETARY AND CONFIDENTIAL		COMMENTS:			CONNECTOR			
HE INFORMATION CONTAINED IN THIS RAWING IS THE SOLE PROPERTY OF CTANE WIRELESS, ANY REPRODUCTION	SEE NOTES					DWG. NO. SA-3000-10000		REV
I PART OR AS A WHOLE WITHOUT THE RITTEN PERMISSION OF OCTANE	FINISH SEE NOTES				C SA			В
VIRELESS IS PROHIBITED.	DO NOT SCALE DRAWING				SHEET	SCALE 2:1	SHEE	T 1 OF 1
3	·	2				1		

4