NOTES:

F

Е

D

С

B

А

8

1. OCTANE P/N: 102632

8

2. TRACEABILITY: OCTANE S/N

3. ALL DIMENSIONS IN PARENTHESES () ARE REFERENCE ONLY.

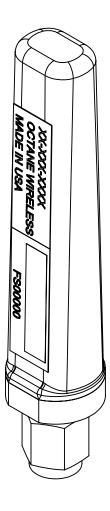
7

6

6. PART MARKING: OCTANE MODEL NUMBER LABEL

5. FREQUENCY RANGE: 1400-5900 MHz

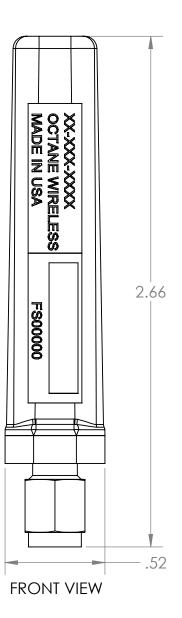
6. WEIGHT: 0.35 OZ



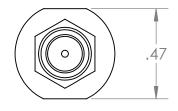
ISO VIEW

7

6



5



5

4

BOTTOM VIEW

3

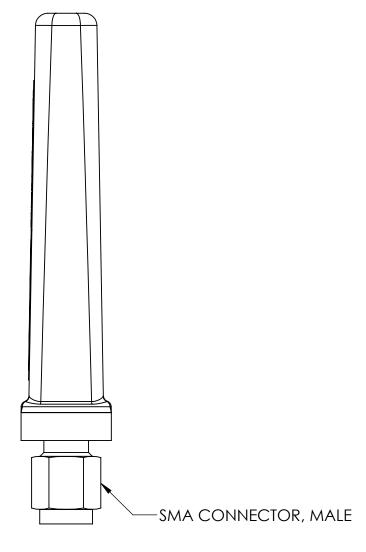
4

		2	1					
	REVISIONS							
ZONE	REV.	DESCRIPTION	DATE	APPROVED				
N/A	A-01	DWG RELEASE	6/15/2016	MSF				
N/A	В	DWG UPDATE	5/5/2021	CLQ				

Е

D

С



**RIGHT VIEW** 

	UNLESS OTHERWISE SPECIFIED:		NAME	DATE	OCTANE WIRELESS	
	DIMENSIONS ARE IN INCHES	DRAWN	JJ	05/14/19	1340 Charwood Road, Suite L Hanover, md 21076	
THIRD ANGLE PROJECTION	TOLERANCES: TWO PLACE DECIMAL ±.010 THREE PLACE DECIMAL ±.005	CHECKED	CLQ	05/05/21	TITLE: ASSEMBLY, STUB ANTENNA 1400- 5900 MHz, SMA MALE	
		ENG APPR.	DN	05/14/19		
	ANGULAR ±1°	MFG APPR.	AF	05/14/19		
PROPRIETARY AND CONFIDENTIAL THE INFORMATION CONTAINED IN THIS DRAWING IS THE SOLE PROPERTY OF	ATERIAL COMMENTS: SEE NOTES			CONNECTOR SIZE DWG. NO. REV		
OCTANE WIRELESS. ANY REPRODUCTION IN PART OR AS A WHOLE WITHOUT THE WRITTEN PERMISSION OF OCTANE	FINISH SEE NOTES				<b>C</b> SA-1400-5900 B	
WIRELESS IS PROHIBITED.	DO NOT SCALE DRAWING				SHEET SCALE 2:1 SHEET 1 OF 1	
3		2			1	